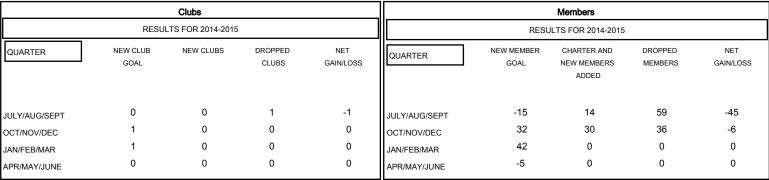


MONTHLY MEMBERSHIP PROGRESS REPORT

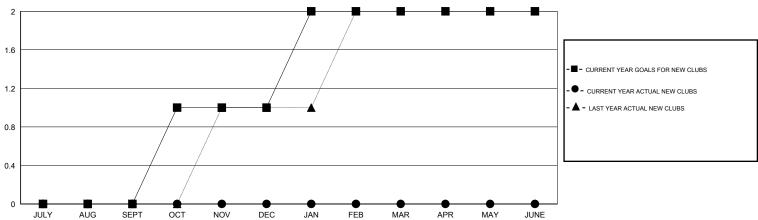
District 11 E1

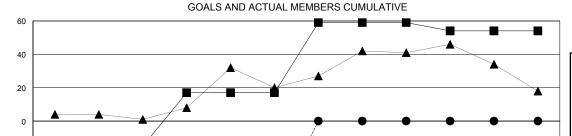
Results as of: 12/31/2014

GMT: THOMAS MATNEY LOCATION MICHIGAN GMT CA 1



GOALS AND ACTUAL NEW CLUBS CUMULATIVE





DEC

JAN

FEB

MAR

APR



- CURRENT YEAR ACTUAL MEMBERS

- ▲ - LAST YEAR ACTUAL MEMBERS

DROPPED CLUBS: 1	
DROPPED MEMBERS	
DECEASED	17
CLUB CANCELLED	0
OTHER	78
TOTAL	95

AUG

SEPT

OCT

NOV

-20

-40

-60

MBR0181

JULY

23 CLUBS OF 46 ADDED 1 OR MORE NEW MEMBERS	GENDER DISTE MALE FEMALE	849 (70.51%) 355 (29.49%)	
CLICK HERE FOR HEALTH ASSESSMENT DATA	FAMILY UNIT MEMBE	RS	283

MAY

JUNE

HEAD OF HOUSEHOLD NON-HEAD OF HOUSEHOLD

139

144